Supplementary Cementitious Materials

BEST PRACTICES WORKSHOP



U.S. Department of Transportation

Federal Highway Administration



IOWA STATE UNIVERSITY
Institute for Transportation

Outline

- Why are we here?
 - ➤ Describe common supplementary cementitious materials (SCMs)
 - ➤ Highlight their benefits and drawbacks when used in concrete for highway applications
 - ➤ Discuss recent trends that may affect the use of SCMs during the foreseeable future

Background

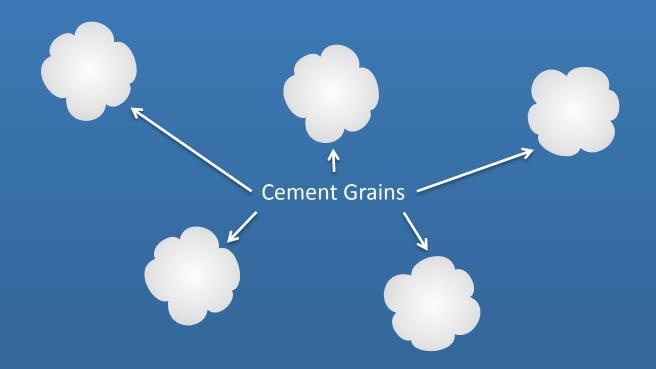
- State highway agencies (SHAs) and others charged with construction and maintenance of roads and bridges expect one key property from concrete: Longevity
- Service demands have increased
 - Use of aggressive deicing chemicals
- Increased expectations for reduced environmental impact and lower initial and lifecycle costs
- SCMs assist meeting these goals

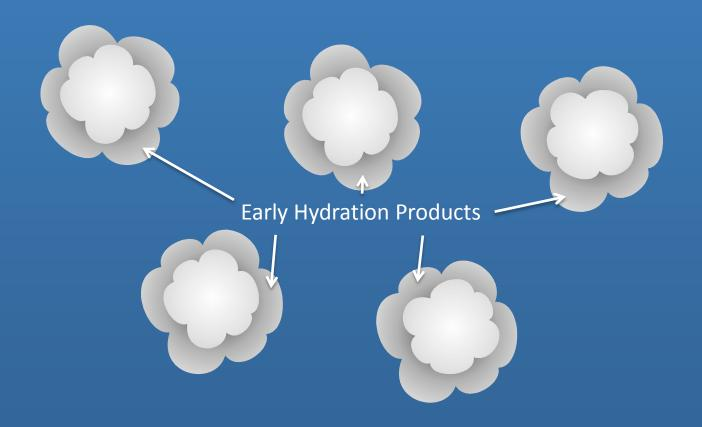
Definitions

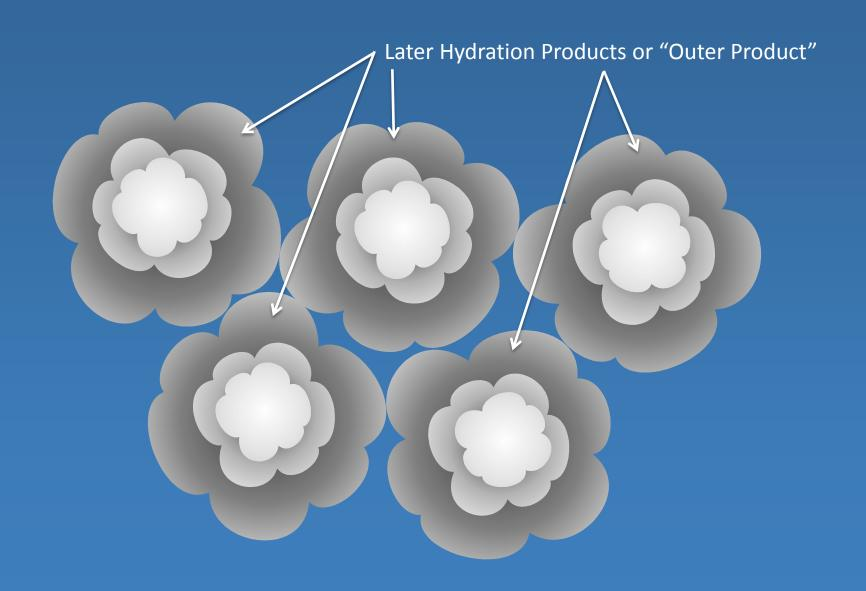
- cementitious material, supplementary, (SCM) an inorganic material that contributes to the properties of a cementitious mixture through <u>hydraulic</u> or <u>pozzolanic</u> activity, or both
 - ➤ DISCUSSION—Some examples of supplementary cementitious materials <u>are fly ash, silica fume, slag cement,</u> rice husk ash, and <u>natural pozzolans</u>. In practice, these materials are used in combination with portland cement. (ASTM C125)
- cementitious material (hydraulic) an inorganic material or a mixture of inorganic materials that sets and develops strength by chemical reaction with water by formation of hydrates and is capable of doing so under water (ASTM C125)

A brief review of hydration...

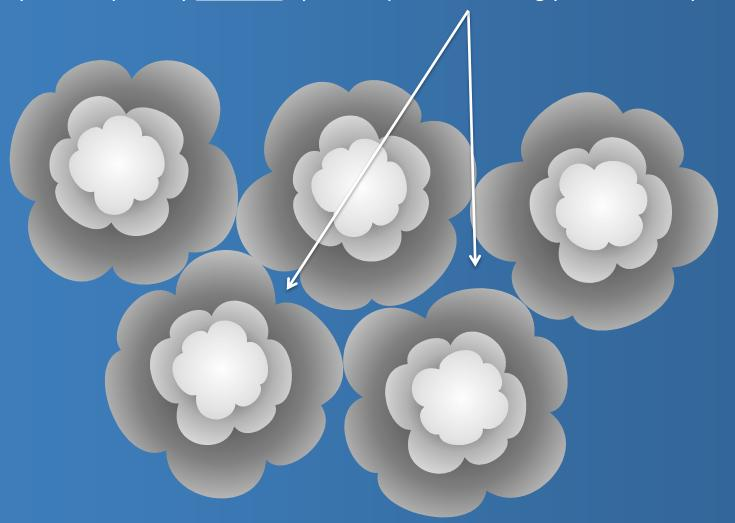
Water







Capillary Pores – porosity <u>between</u> hydration products, strongly influenced by w/cm

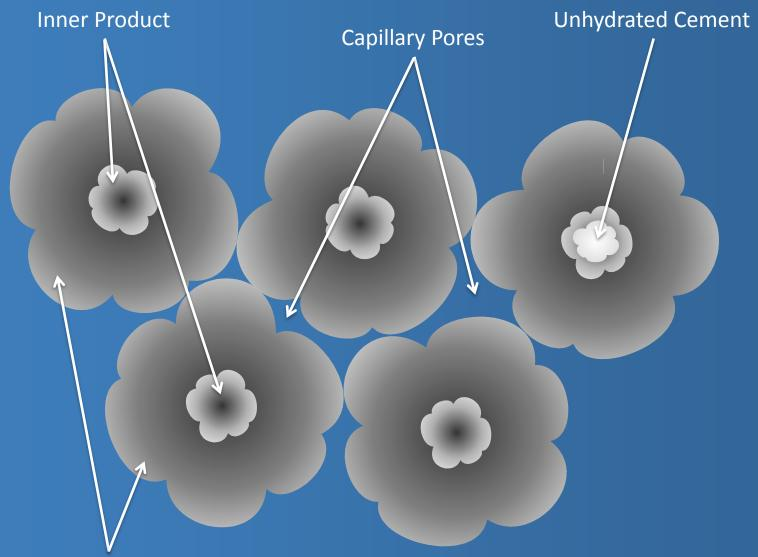


Gel Pores – porosity within hydration products causing permeability at a nano-scale

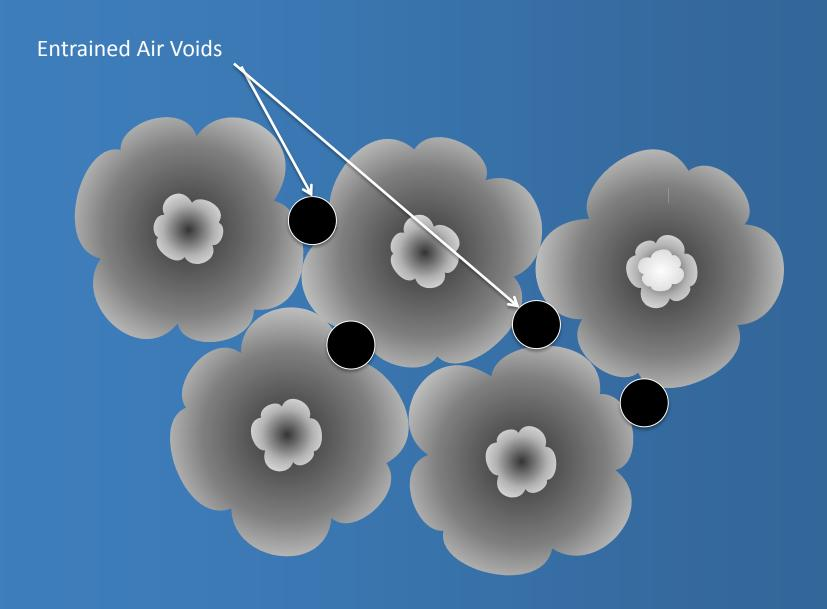


As hydration proceeds water must diffuse through the outer product to hydrate the cement within, forming "Inner Product". This diffusion slows the hydration process.





Later Hydration Products or "Outer Product"



Acc.V Spot Magn Det WD 2 μm
9.00 kV 3.2 10000x GSE 8.0 3.0 Torr CEMENT 75%RH

Hydration Reaction

- Reaction of hydraulic cementitious materials with water results in production of calcium silicate hydrates (C-S-H) and calcium hydroxide (CH), also ettringite and other hydrated aluminate phases (C-A-H)
 - > Examples: portland cement, slag cement, Class C fly ash
- Hydraulic Reaction:

- C-S-H provides strength <u>desirable</u> product
- CH provides little strength and is soluble, also is a reactant in many MRD mechanisms – <u>undesirable</u> product

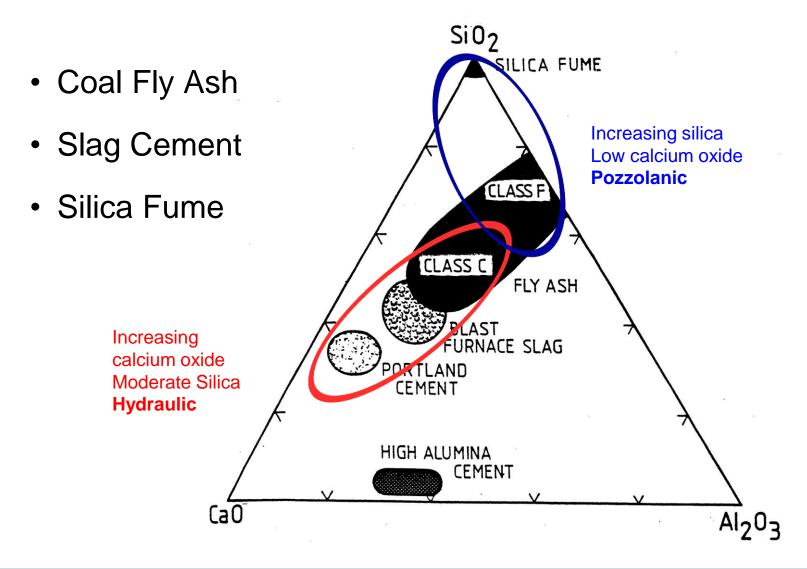
Definitions

- cementitious material, supplementary, (SCM) an inorganic material that contributes to the properties of a cementitious mixture through <u>hydraulic</u> or <u>pozzolanic</u> activity, or both
 - ➤ DISCUSSION—Some examples of supplementary cementitious materials <u>are fly ash, silica fume, slag cement,</u> rice husk ash, and <u>natural pozzolans</u>. In practice, these materials are used in combination with portland cement. (ASTM C125)
- pozzolan a siliceous or siliceous and aluminous material that in itself possesses little or no cementitious value but will, in finely divided form and in the presence of water, chemically react with calcium hydroxide at ordinary temperatures to form compounds possessing cementitious properties (ASTM C125)

Pozzolanic Reaction

- SCMs consume CH through the pozzolanic reaction
 - > Improves strength
 - ➤ Increases paste density
 - ➤ Reduces alkali (ASR mitigation)
 - Reduces rate of heat evolution due to hydration reaction
 - > Slower strength evolution
 - > Pozzolanic Reaction:

General Characteristics - Composition



General Characteristics - Particle Size & Shape

Portland Cement Cement

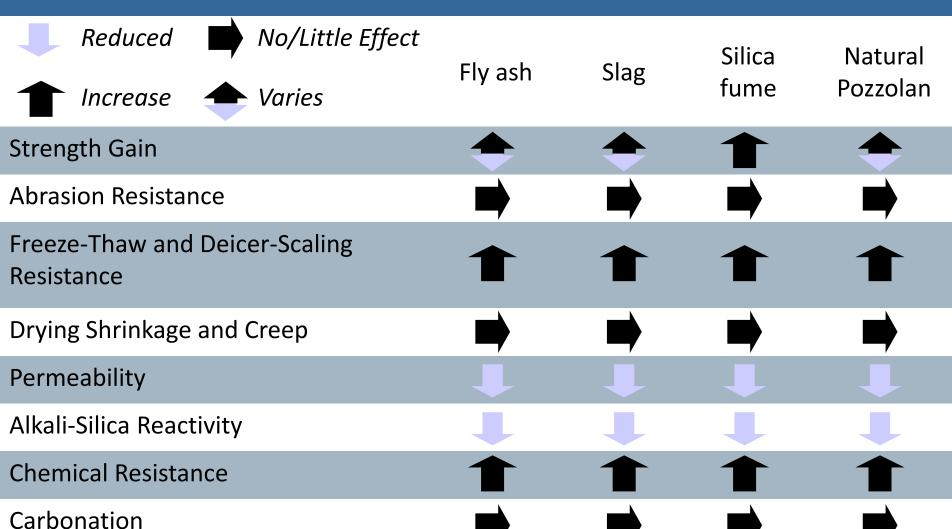
Slag

Fly Ash

Silica **Fume**

microns

Effects of SCMs on Properly Cured Hardened Concrete

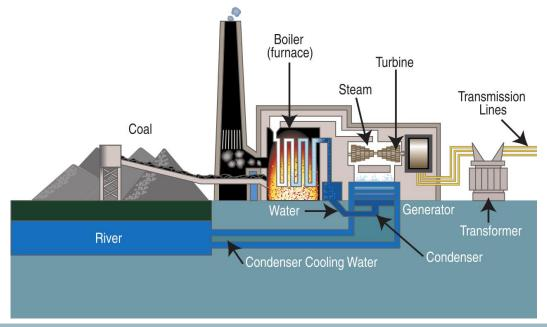


Concrete Color

Coal Fly Ash

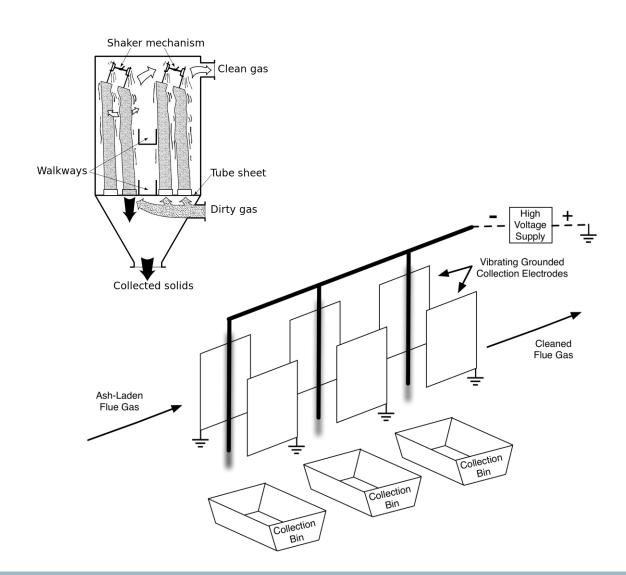
- The finely divided residue that results from the process of combustion of ground or powdered coal and that is transported by flue gasses (ASTM 2015)
- Produced from pulverized coal fuel
 - ➤ Fuel stream may have other components such as limestone, trona, other additives for pollution control





Coal Fly Ash Production

- Airborne residue
 from coal
 combustion
 processes collected
 from the flue gases
 by a variety of
 means
 - Electrostatic precipitators
 - Fabric filters (baghouse)



Coal Fly Ash Production

- Quality and consistency depends in part on burning conditions and fuel sources
- An important characteristic of coal combustion fly ash is the presence of residual carbon intermixed with the fly ash
 - Natural product of combustion more prevalent in Class F ash
 - Powder activated carbon (PAC) added to achieve pollution control goals
- Not all ash produced is acceptable for use in concrete
- Non-spec ash may be useful for other construction applications
 - CLSM (flowable fill)
 - Subgrade stabilization

- Fly ash is specified under ASTM C618 (AASHTO M 295) Standard Specification for Coal Fly Ash and Raw or Calcined Natural Pozzolan for Use in Concrete
- Chemical Requirements
 - Classified based on the "sum of the oxides" (SUM)

SUM (wt.%) =
$$\% SiO_2 + \% Al_2O_3 + \% Fe_2O_3$$

- Class F → SUM ≥ 70% (low calcium oxide)
- Class C → SUM ≥ 50% (high calcium oxide)
- Class N → SUM ≥ 70% (natural pozzolan source only)

ASTM C618 / AASHTO M 295 Other Chemical Requirements

	Class F	Class C	Class N
Sulfur trioxide (SO ₃), max, %	4.0	4.0	5.0
Moisture content, max, %	3.0	3.0	3.0
Loss on ignition, max, %	6.0	6.0	10.0
Available alkali, max %,	1.5	1.5	1.5
(Optional in AASHTO M 295 only)			

- Key Physical Requirements
 - > Fineness amount retained on 325 mesh sieve
 - Limit of 34% all classes
 - ➤ Strength Activity Index (SAI) relative strength of a mortar with 80% portland, 20% fly ash compared to control (100% portland cement)
 - Limit of 75% of control, all classes at 7 or 28 days
- Other Physical Requirements
 - Water requirement (based on flow attained in SAI test)
 - Soundness (autoclave expansion)
 - Uniformity (density, fineness only)

- Supplementary Optional Physical Requirements
 - ➤ Increase in Drying Shrinkage
 - Uniformity Requirements
 - Air content, AEA required to achieve 18 % air
 - Effectiveness in Controlling Alkali-Silica Reaction
 - Based on ASTM C441 (Pyrex Glass Bead Test)
 - ➤ Effectiveness in Contributing to Sulfate Resistance
 - Based on ASTM C1012

Coal Fly Ash Characteristics

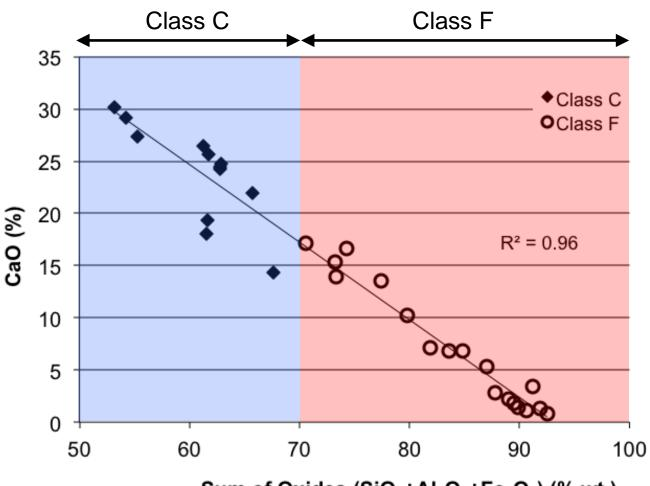
Benefits

- > Improved workability
- Decreased heat of hydration
- Reduced cost
- Potential increased sulfate resistance and alkali-silica reaction (ASR) mitigation
- Increased late strength, and decreased shrinkage and permeability

Concerns

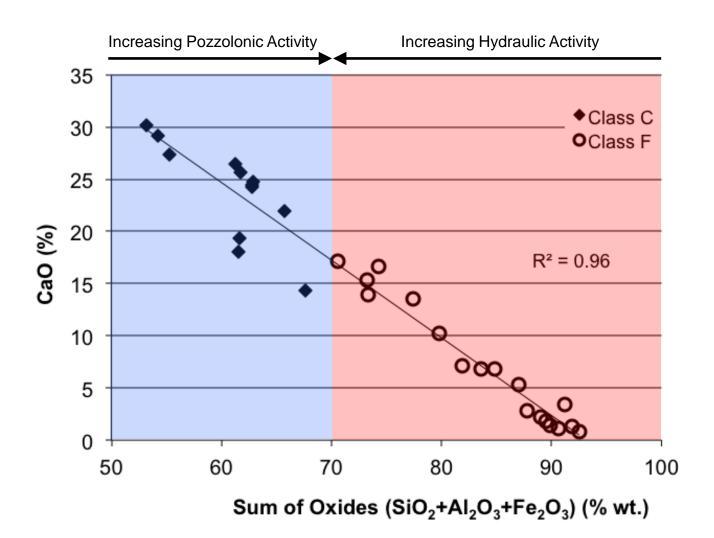
- Air-entraining admixture adsorption by residual carbon in the fly ash
- ASR-accentuated at pessimism replacement levels
- Slow initial strength gain
- > Fly ash variability

Coal Fly Ash Specification

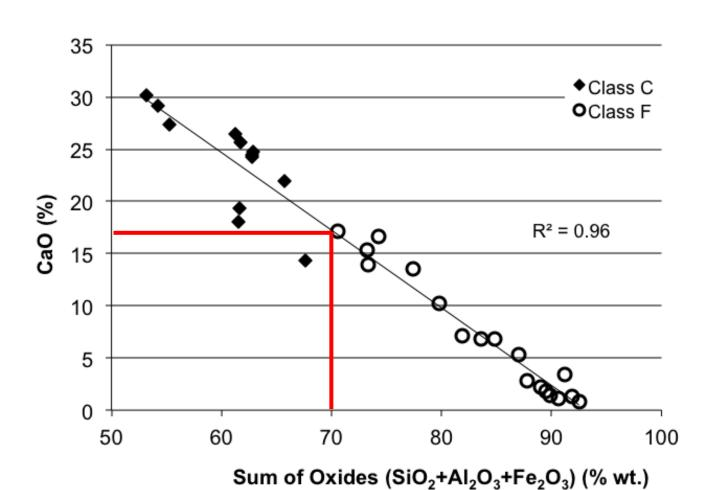


Sum of Oxides (SiO₂+Al₂O₃+Fe₂O₃) (% wt.)

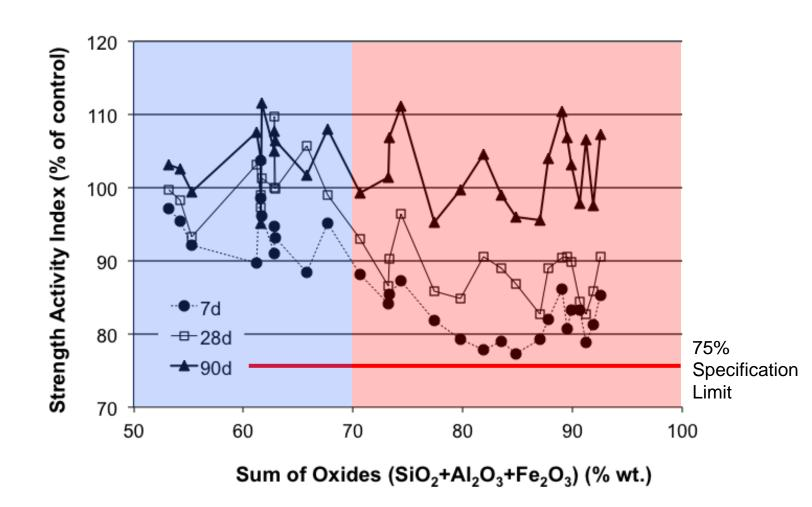
Coal Fly Ash Specification



Coal Fly Ash Specification



Strength Activity Index



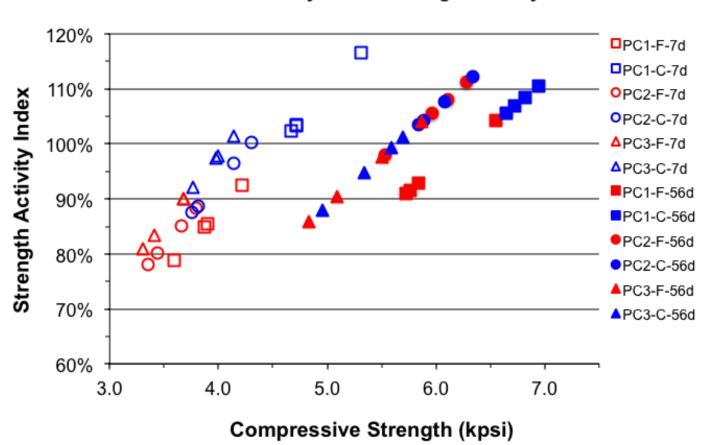
Strength Activity Index

- Strength Activity Index is questioned as it allows inert materials to pass
- Experiments performed with non-pozzolanic quartz filler – all pass the SAI

		100% Cement	20% Replacement		35% Replacement	
Cement Type	Age (days)	Strength (psi)	Strength (psi)	SAI	Strength (psi)	SAI
PC-1	7	4554	3829	84	3075	68
PC-2	7	4293	3408	79	2640	62
PC-3	7	4090	3539	87	2886	71
PC-1	28	5715	4815	84	3945	69
PC-2	28	5526	4235	77	3655	66
PC-3	28	5134	4351	85	3307	64

Strength Activity Index

Effect of Cement & Fly Ash on Strength Activity Index



Changes to Concrete Mixture Properties

Property	Class C Replacement	Class F Replacement
Initial Set	Delayed	Delayed
Rate of Strength Gain	Same or higher	Slower
Heat of Hydration	Lower	Significantly lower
Early Strength (3-7 days)	Higher	Lower
Late Strength (28-56 days)	Same or higher	Same or higher
ASR Mitigation Potential	Only at high replacements	Significant mitigation above pessimism replacement levels

Fly Ash Carbon Affect on Air Entrainment

- Air entraining admixtures (AEAs)
 - organic compounds used to entrain a controlled amount of air
- AEAs typically contain ionic and non-ionic surfactants made of natural sources such as wood resins, tall oil, or synthetic chemicals

Schematic view of AEA molecule

Hydrophobic

Hydrophilic

Tail

Head

Non-ionic Ionic portion Little or no attraction to water (*hydrophobic*) Strong attraction to water (*hydrophilic*)

Fly Ash Carbon Affect on Air Entrainment

- For sufficient air entrainment two conditions must be satisfied:
 - ➤ The AEA molecule should be adsorbed on the solid particles with their non-polar ends pointing toward the water to give hydrophobic character to the cement particles and make them adhere to the air bubbles
 - ➤ The cement mixture must maintain a high enough liquid phase concentration of AEA to entrain air during mixing

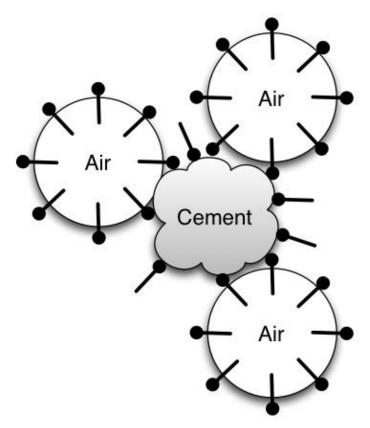


Illustration: Larry Sutter, MIT

- Hydrophilic, anionic polar groups (i.e., head) sorb strongly to the ionic cement particles
- Hydrophobic, non-polar end of the surfactants (i.e., tail) orient towards the solution
- Stabilize (entrain) air bubbles, prevent coalescing into larger bubbles

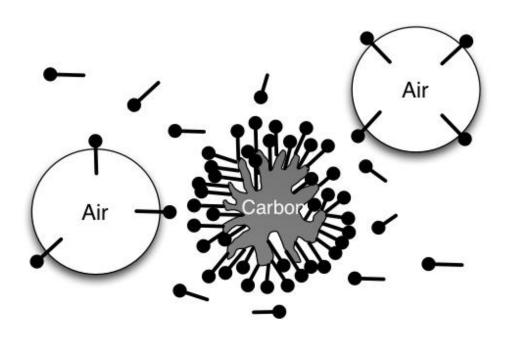


Illustration: Larry Sutter, MIT

- Carbon in fly ash adsorbs AEA from the concrete mixture
- Reduces the aqueous phase concentration of AEA to a point where the AEA is no longer able to stabilize the required volume of air bubbles

- Non-polar surfaces of carbon provide active adsorption sites and the AEA adsorbed onto the carbon surfaces do not participate in air entrainment for two reasons:
 - ➤ The hydrophobic tail can be adsorbed on to the carbon and will therefore not be in contact with the air/water interface
 - AEAs may be adsorbed at depth within surface cracks or pores on the carbon particle and sheltered from the air/water interface

- Carbon content in fly ash is estimated by the loss on ignition (LOI) test
 - > Determines the total volatile materials, not just carbon
 - ➤ Test does not characterize the adsorption capacity of the carbon most important
- Two ashes can have the same LOI content but affect air entrainment very differently
- Newly developed tests, such as the foam index test, iodine number test, and direct adsorption isotherm test, provide different approaches to measuring ash adsorption (NCHRP 749)

- An emerging issue is the use of powderedactivated carbon (PAC) as an additive in the coal combustion process to adsorb mercury from flue gases
 - > PAC is highly adsorptive
 - ➤ A small amount may not significantly affect the LOI value but can drastically affect the ash adsorption properties
- As PAC is more commonly included in coal fly ash, the need for adsorption-based tests and specifications will increase

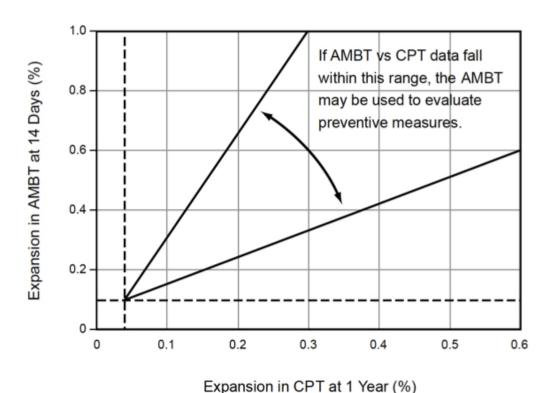
ASR Mitigation with Fly Ash

- Class F ash (pozzolanic) best at ASR mitigation
 - Pozzolanic materials consume CH, reducing hydroxyl ions in pore water, leads to ASR mitigation
- Because of the variability in ash properties, it is important to verify an ash's mitigation potential
- Testing Fly Ash Mitigation
 - ➤ ASTM C1293
 - ➤ ASTM C1567

ASR Mitigation with Fly Ash

- ASTM C1293 Concrete Prism Test
 - ➤ Currently the most reliable test available not infallible
 - ➤ Not quick one year minimum two years when validating SCM replacement
 - Known drawbacks include alkali leaching that can lead to errors in estimating the alkali threshold need for ASR to occur

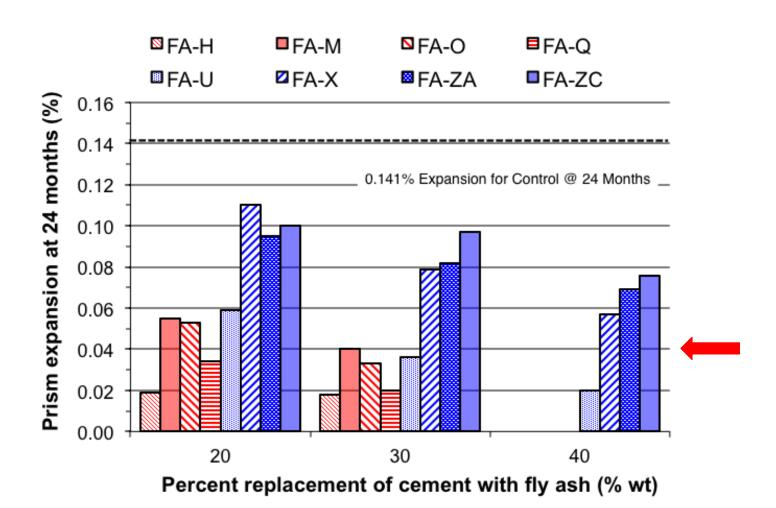
ASR Mitigation with Fly Ash



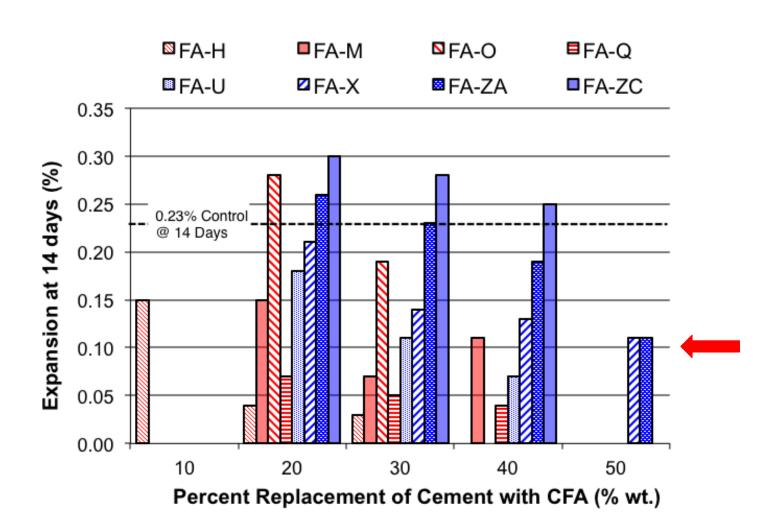
Thomas, M. D. A., B. Fournier, and K. J. Folliard. 2013. *Alkali-Aggregate Reactivity (AAR) Facts Book*. Federal Highway Administration Office of Pavement Technology, Washington, DC.

- ASTM C1567
- Accelerated Mortar Bar Test
- ➤ Based on ASTM C1260
- Cannot be used unless there is a <u>reasonable correlation</u> <u>between C1260 and C1293</u> <u>for the aggregate in question</u>

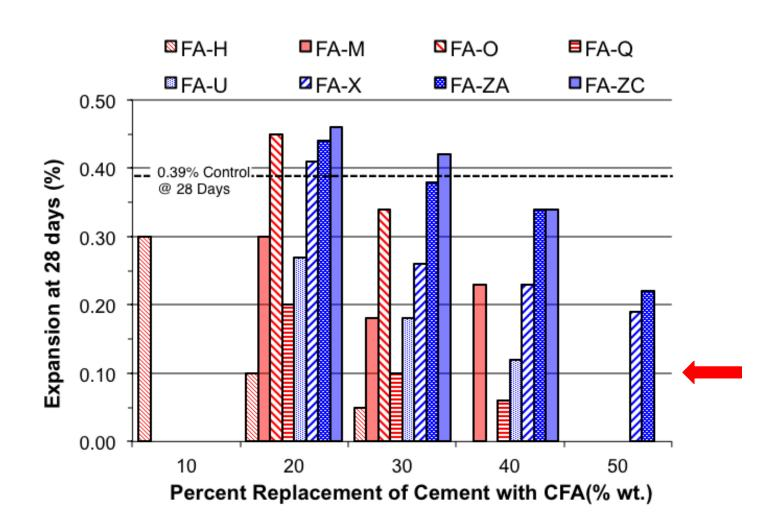
ASTM C1293 Data



ASTM C1567 Data – 14 day (standard)



ASTM C1567 Data – 28 day (non-standard)

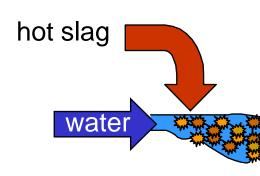


Slag Cement



- Produced from blast-furnace slag (reduction of iron ore) in a blast furnace
- Predominately glassy structure with a composition very similar to OPC.

 Slag cement is hydraulic and produces calcium silicate hydrate (CSH) as a hydration product



Slag is changed to glassy sand like substance known as granulated blast furnace slag – GBFS – then ground

Images: Used with permission from the Slag Cement Association

Slag Cement - Hydration

- Slag cement is hydraulic and produces calcium silicate hydrate (C-S-H) as a hydration product
- Slag cement reacts slower than portland cement
 - Hydration of portland cement produces C-S-H and CH
 - ➤ CH reacts with the slag cement, breaking down the glass phases and causing the material to react with water and form C-S-H
- Slag cement is not pozzolanic
 - ➤ It does consume CH by binding alkalis in its hydration products
 - Provides the benefits of a pozzolan

Slag Cement - Specification

- ASTM C989 (AASHTO M 302) Standard Specification for Slag Cement for Use in Concrete and Mortars
- Classifies the material under three categories: Grade 80, Grade 100, and Grade120
- The grade classification refers to the relative strength of mortar cubes using the SAI test with a 50% replacement of OPC
 - Uses standard reference cement
 - > 75% of the Control 28-day strength = Grade 80
 - > 95% of the Control 28-day strength = Grade 100
 - ➤ 115% of the Control 28-day strength = Grade 120

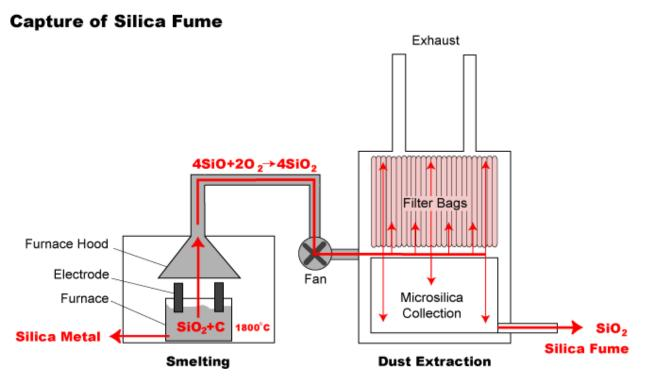
Slag Cement

- Because slag cement is slower to react, setting time can be increased significantly compared to OPC concrete
- Curing is always essential for achieving a quality product; it is even more critical with slag-cement-based concrete
- The slower reaction rate, especially at lower temperatures, is often overlooked, and this can lead to durability issues such as scaling when not properly cured
- A slower reaction rate and associated lower heat evolution makes slag cement an ideal ingredient for mass concrete placement where control of internal temperatures is critical to achieving durability
- Up to 80% replacement of OPC with slag cement is used for mass concrete

Slag Cement

- Slag cement is effective at mitigating ASR
 - ➤ Requires higher replacement rates than Class F ash (e.g., > 50%)
- The ASR mitigation stems from a number of mechanisms
 - > Slag cement binds alkalis in C-S-H reaction products
 - > CH is consumed by the hydration of slag cement
 - > Increased hardened cement paste density
 - Lower permeability
 - Improves resistance to ASR and external sulfate attack

Produced in arc furnaces during the production of silicon alloys



- ➤ Extremely fine particle size (i.e., particle size averaging 0.1 to 0.2 micron in diameter)
- ➤ 100% Amorphous silica that is highly pozzolanic

Image: © 2012 BMI Cementitious Materials, Part of the Lafarge Group

SCMs - Particle Size & Shape


Portland Cement Slag Cement

Fly Ash

Silica Fume

microns

Silica Fume - Particle Size & Shape



- Other amorphous silica products are available
 - > Fumed silica
 - Precipitated silica
 - > Colloidal silica
- These materials may provide benefits when included in a concrete mixture
- Should not be assumed to be equivalent to silica fume
- Verify performance of these materials through concrete testing

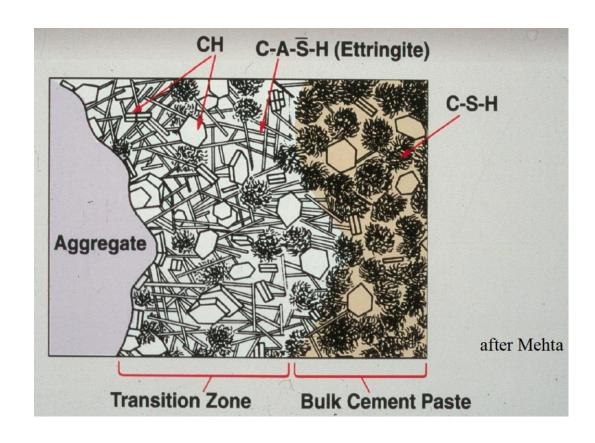
- Silica fume is specified under ASTM C1240
 (AASHTO M 307) Standard Specification for Silica
 Fume Used in Cementitious Mixtures
- Chemical Requirements
 - ➤ SiO₂ content of 85% (minimum)
 - Moisture content and LOI
- Physical requirements
 - > 10% retained on a 45 micron sieve
 - Accelerated pozzolanic strength activity index of 105% of control (minimum) at 7 days using a 10% replacement of OPC with silica fume

- The accelerated pozzolanic strength activity index differs from the SAI test in two ways
- First, the test requires a constant flow and the w/cm ratio <u>must</u> be maintained between the test and the control samples
 - High-range water reducer (HRWR) is permitted
- Second, after 24 hours of moist curing at room temperature, the test samples are further cured at 65° C (150° F) for an additional 6 days, thereby accelerating the pozzolanic reaction

- Because of the fine particle size, silica fume results in an increased water demand
 - > HRWRs used to maintain or decrease w/cm
- Silica fume accelerates the hydration of OPC by providing nucleation sites for the formation of OPC hydration products
- This is generally accompanied by an increased heat of hydration, particularly at early ages
- Because of its fine particle size, silica fume improves the packing density of the solids and leads to a higher density HCP

Another important factor that leads to increased concrete strength and durability is that silica fume is able to pack around aggregate particles effectively, consume CH at the aggregate-paste interfacial zone, and greatly improve the strength and impermeability of the interfacial transition zone


Interfacial Transition Zone



- Silica fume is a very effective at mitigating ASR and sulfate attack
 - > Highly pozzolanic
 - Significant decrease in permeability
- Regarding ASR, it is very important to achieve good dispersion of the silica fume in the concrete mixture
- Clumps of silica fume can act like an expansive aggregate and actually contribute to ASR
- Silica fume is more expensive than other SCMs, limiting its use to a few key areas

- With issues of availability for other SCMs, natural pozzolans and ASCMs are attracting interest within the industry
- Natural pozzolans have been used in varying degrees for many years, dating back to Roman times
- The first large-scale construction projects that used natural pozzolans was the Los Angeles aqueduct, constructed from 1910 to 1912
- Numerous other large projects have been constructed using natural pozzolans

Monolith Cement Plant built by the city of Los Angeles for the Aqueduct project 1909



1912 Fairmont Tufa Quarry – Drying the rhyolite by burning wood before grinding




Municipal Journal

Volume XXXII.

NEW YORK, MARCH 28, 1912.

No. 13



LOS ANGELES MUNICIPAL CEMENT MILL

A MUNICIPAL CEMENT MILL

Owned and Operated by the City of Los Angeles, Cal., for Furnishing Cement for the City's

Aqueduct—Equipment of the Mill—Manufacture of Tufa Cement

By BURT A. HEINLY

ONE of the chief side issues in the construction of the Los Angeles aqueduct has been the building and operation of a municipal cennet mill. With the near completion of the aqueduct now at hand, the Board of Public Works has practically decided upon its sale if a buyer can be found and the Council is agreeable.

Without officers and appearance of the plant, a brief account of the plant, a brief account of the plant and a brief account of the plant and a brief account of the plant and the p

To-day Los Angeles has in round numbers \$875,000 invested in cement-making properties. The reasons leading up to this large expenditure were these:

When the plan to build the 240 miles of steel and the intake and the outlet of the big water course. It is in concrete aqueduct was first proposed, the Pacific coast close proximity to the Kern river oil fields, which supply

was still obtaining the most of its Portland cement from Eastern and foreign factories, although to-day the ground of the industry makes it possible for the local market to supply all demands. But under the conditions of 1905, the luying of cement meant that freight charges would amount to more than the cost of the material at the mill.

It was estimated that 1,350,000 barrels would be required for aqueduct construction. Aqueduct engineers discovered excellent deposits of limestone and clay closely adjoining each other and in a most favorable position for reducing to a minimum the freight on the manufactured article. After much discussion of the unusual plan of making its own Portland cement, the Board of Public Works quietly acquired as much of the deposits as were purchasable.

The property adjoins the main line of the Southern Pacific Railroad, 118 miles north of Los Angeles, 12 miles from the line of the aqueduct and almost equidistant from the intake and the outlet of the big water course. It is in close proximity to the Kern river oil fields, which usonly MUNICIPAL JOURNAL

Vec., XXXII., No. 13.



CEMENT PLANT AT MONOLITIS

fuel, and it is only 16 miles from Mojave, the division point of the Santa Fe and Southern Pacific railroads, and also the diversion center for much of the aqueduct freight.

Here Los Angeles laid out the town site of Monolith, and after giving it a water and a sewerage system, schools, a hospital, meas hall and 34 residence houses, in 1905 the construction of a factory with a daily capacity of 1,000 barrels of Portland cement was begun. The cement mill proper consists of eight large buildings, well constructed, and housing the most modern machinery.

It is well equipped with gyratory rock crushers, Vulcan dryers and Krupp hall mills in its raw mill. It has three rodary kilins, 90 inches in diameter and 125 feet long, with rodary coolers of the Vulcan pattern, in which the ground limestone and clay are burned under a temperature of 2890 digrees to perfect clinker, the whole being connected by a system of pivoted bucket conveyors.

The finishing mill has eight Krupp mills with modern elevators, conveyors and scales.

The power-house has two water tube boilers, aggregating 720 horsepower; two turbines of 720 kilowates each, tubelar condensers, water-cooling ponds and other modern features, and in addition connections and transformers for the utilization of power from the aquedact's hydro-electric plants, which furnish about half the required current.

The usfa regrinding plant has Gates ball and tube mills, with dryers, crushers and conveyors. The storage house has a capacity of 24,000 barrels, with perfect loading features for transportation. The unit is fitted with independent mutor drives to the different pieces of machinery. All the buildings are of steel construction, covered with galvanized iron.

The rock quarry is reached by a railroad with an equipment of locomotive and cars, the tufa bed has a cable roadway and the clay beds have an aerial transway. This in general is the plant located at Monolith.



ONE OF THE 50 PT. NOTABY KILLS, MONOLITH.

Before going into a discussion of production, it may be well at this point to divert to traff carent. Hefi is a whicanic ach metamorphosed, probably by volcanic fire and water, into a white, brittle, porous ruck. Large deposits of this material were found at the site of the cement mill at Monolith, Haiswee, 600 milles from the aquedent intake and adjoining the Haiswe reservoir, and again on the line of the aquedoct, 15 miles southwest of Mojave. These last two deposits were obtained by the city simply filing on the Government land on which they were located.

Samples of old Roman cements were obtained and analyzed. The California traits were found to be strikingly similar to the Italian tufas used in the construction of the Colisema and the Roman appealents. Germany for some years has had a knowledge of the admirable qualities of the tufa mixture, but in America tufa cemen was quite unknown. After reinforcing German knowledge on the subject by a year of exhaustive tests and studies; the unnicipality undertook its production on a large scale. Tufa grinding mills were erected on the sites of the three deposits named above. At Fairmont and Haiwee the tufa grinding mills each have a daily capacity of 500 barrels, while that at Monolith has a capacity of practically 1,000 harrels daily.

Tufa cement consists of equal amounts by volume of Portland cement and ground tufa reground to a fineness of not less than 90 per cent, passing a 200-mesh screen.

In the tests, straight Portland for the first seven days shows to best advantage, but after the first week the tufa cement surpasses it in breaking strength. At the end of one year it exceeds Portland by about 20 per cent. Comparative breaking in 25 days at 315 pounds average, and at 345 nounds at 90 days.



TUES OURSEY AND MILL AT FAIRMONT.

Aqueduct tufa cements from the three tufa mills tested

28 days	845	425	410
90 days	410	475	465
From the first firing	in March.	1909, to Janu	ary 1, 191
the Monolith Portland	mill has or	roduced 575,00	0 barrels o

From the first firing in March, 1900, to January 1, 1812, the Monolith Pottland mill has produced 577,000 barrels of Portland cement. The cost has been approximately \$1,300 per harrel. Talk is ground at Monolith at 308, deets per barrel, at Haiwee for 403 cents per barrel, and at Fairmonn for 41.3 cents per barrel, As a barrel of tind cement consists of half a barrel of ground tufs and half a barrel of Portland-cerest, reground together, the mill cost of the Fortland-circ commit as approximately the special constant of the foreign of the special consists of the Fortland-circ commit as approximately consists of the Fortland-tife commit as approximately the special consists of the foreign of the foreign of the fortland to the tufs mills. No coment mill in the country can compete with the city at this fagure, and field and laboratory tests show the product to be the equal, if not the superior, of any hydrastic cement in the market.

In addition to the large reduction in the cost of the cement itself, a second most important economy is effected by the saving in freight and wagon transportation, the former having been reduced 30 per cent, by the manufacture of tuffs at the three mills in proximity to the place of

The uses. Owing to the unusual speed at which the aqueduct construction work has been pushed, it was found in 1909 that struction work has been pushed, it was found in 1909 that enough. It therefore called for bids on 200,000 barrels, Using its position as a cement manufacturer as a club, the city secured all the additional ement in needed at a cost of \$1.45 per barrel—equivalent to about 70 cents per barrel under the market price. In this single aspect the prop-

"Tufa cement consists of equal amounts by volume or Portland cement and ground tufa reground to a fineness of not less than 90 per cent. passing a 200-mesh screen.

In the tests, straight Portland for the first seven days shows to best advantage, but after the first week the tufa cement surpasses it in breaking strength. At the end of one year it exceeds Portland by about 20 per cent. Comparative breakage tests of 60 briquettes a day show Portland breaking in 28 days at 315 pounds average, and at 345 pounds in 90 days."

MUNICIPAL JOURNAL



EMENT PLANT AT MONOLITE.

fuel, and it is only 16 miles from Mojave, the division point of the Santa Fé and Southern Pacific railroads, and also the diversion center for much of the aqueduct freight.

Here Los Angeles had out the town site of Monolith, and after giving it a water and a sewerage system, schools, a hospital, mess hall and 34 residence houses, in 18. the construction of a factory with a daily capacity barrels of Post post of the contraction of a factory with a daily capacity barrels of Post post of the contract of the contract of the contract of the contract of any other constructed, and hossing the most modern machinery.

and noising the most moiers machinery. It is well equipped with graptory rock crushess, Vulcan dryers and Krupp ball mills in its raw mill. It has three rodary kilas, bo inches in diameter and 125 feet long, with rodary coolers of the Vulcan pattern, in which the ground limestone and clay are burned under a temperature of 2800 degrees to perfect clinker, the whole being connected by a system of privoted bucket conveyors.

The finishing mill has eight Krupp mills with modern elevators, conveyors and scales.

The power-house has two water tube boilers, aggregating 700 horsepower; two turbines of 750 kilowatts each, tubular condensers, water-cooling poinds and other modern features, and in addition connections and transformers for the utilization of power from the aqueduct's hydro-electric plants, which furnish about half the required current.

The use regrinding plant has Gates hall and tube mills, with dryers, crushers and conveyors. The storage house has a capacity of 24,000 barrels, with perfect loading features for transportation. The mill is fitted with independent mutor drives to the different pieces of anachinery. All the buildings are of steel construction, covered with galvanized iron.

The rock quarry is reached by a railroad with an equipment of locomotive and cars, the tufa bed has a cable roadway and the clay beds have an aerial transway. This in general is the plant located at Monolith.



.....

Before going into a discussion of production, it may be well at this point to divert to made commt. That is a volcanic ash metamorphosed, probably by volcanic fire and water, into a white, brittle, porous rock. Large deposits of this material were found at the site of the cement mill at Monolith, Halwee, 60 milles from the aqueodest intake and adjoining the Halwee reservoir, and again on the line of the aqueodest, 15 miles southwest of Mojace. These last two deposits were obtained by the city simply filing on the Government land on which they were located.

Samples of old Roman cements were obtained and analyzed. The California tufas were found to be strikingly similar to the Italian tufas used in the construction of the Coliseum and the Roman aqueducts. Germany for

Vec., XXXII., No. 13.

of the Contenins and the Koman aqueutus. Germany or some years has had a knowledge of the admirable qualities of the tufa mixture, but in America tufa cement was quite unknown. After reinforcing German knowledge on the soliphit by a year of exhaustive tests and studies, the soliphit by a year of exhaustive tests and studies, the gridling mills were exercted on the sites of the three deposits named above. At Fairmont and Haivee the total grinding mills cach have a failly expactly of 550 barrels, while that at Monolith has a capacity of practically 1,800 barrels daily.

Tufa cement consists of equal amounts by volume of Portland cement and ground tufa reground to a fineness of not less than 90 per cent, passing a 200-mesh screen.

not ress timat no per cent. passing a 200-missi acrees.

In the tests, straight Portland for the first seven days
shows to best advantage, but after the first week the tufacoment surpasses it in breaking strength. At the end of
one year it exceeds Portland by about 20 per cent. Comparative breaking in 25 days at 315 pounds average, and at 345
nounds at 90 days.



TUES OUSERY AND MILL AT FARMONT.

Aqueduct tufa cements from the three tufa mills tested follows:

as rono		Haiwee	Fairment	Monolith
28 days	A CONTRACTOR AND ADDRESS OF	845	425	410
			475	465

From the first firing in March, 1909, to January I, 1912, the Monolith Pottland mill has produced 575,000 barrels of Portland cement. The cost has been approximately \$1,300 per harrel. Talf is ground at Monolith at 308 scents per barrel, and Haiwee for 403 cents per barrel, and at Fairmont for 41.3 cents per barrel, As a barrel of tird cement consists of half a barrel of ground tufa and half a barrel of Portland-circle, reground together, the mill cost of the Portland-inf cement is approximately \$8.4 cents per barrel at Monolith, \$8.1 cents at Elizabeth (1900) for the first per barrel at Monolith, \$8.1 cents at Elizabeth (1900) for the tufa mills. No cement mill in the country can compete with the city at this fagure, and field and laboratory tests show the product to be the equal, if not the superior, of any hydrastic cement in the market.

In addition to the large reduction in the cost of the cement itself, a second most important economy is effected by the saving in freight and wagon transportation, the former having been reduced 50 per cent, by the manufacture of tufe at the three mills in proximity to the place of

its use. Owing to the unusual speed at which the aqueduct construction work has been pashed, it was found in 1906 that the city could not produce its own Portland occurs fast the city could not produce its own Portland occurs from Union 1906 to the city secretal all the additional cement in medical at cost of \$1.45 per barrel—equivalent to about 70 cents per barrel under the market price. In this single aspect the proper than 1906 to 1906 the produce of \$1.45 per barrel—equivalent to about 70 cents per barrel under the market price. In this single aspect the proper

- Examples of natural pozzolans include
 - > Some diatomaceous earths
 - ➤ Opaline cherts and shale
 - > Tuffs
 - Volcanic ashes
 - > Pumicite
 - Various calcined clays and shales
- Some natural pozzolans can be used as mined
- Most require processing such as drying, calcining, or grinding

Natural pozzolanic materials

Global distribution: natural pozzolans vs. volcanics





- Natural pozzolans are specified under ASTM C618 (AASHTO M 295)
- When considering the use of natural pozzolans, concrete testing should be performed as the pozzolanic properties can vary significantly from other materials such as fly ash

Alternative SCMs

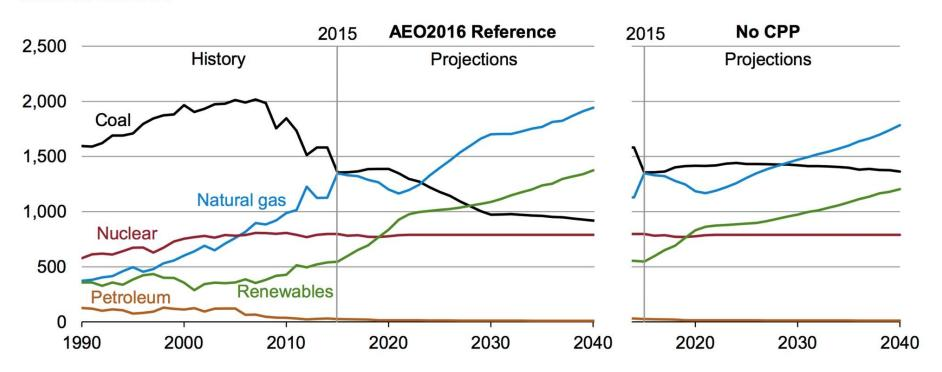
- Inorganic materials that react, pozzolanically or hydraulically, and beneficially contribute to the strength, durability, workability, or other characteristics of concrete, and do not meet ASTM specifications C618, C989, and C1240
- Examples include some slags or fly ash from cocombustion processes such as coal with biomass
- Used in limited applications in some markets
- ASTM C1709 Standard Guide for Evaluation of Alternative Supplementary Cementitious Materials (ASCM) for Use in Concrete was developed to provide a clear methodology for evaluating these materials

Ternary Mixtures

- Concrete mixtures that contain OPC and two other materials in the binder fraction
 - ➤ The binder materials may be combined at the batch plant, or obtained as a pre-blended product
- In general, ternary mixtures perform in a manner that can be predicted by knowing the characteristics of the individual ingredients
- One benefit of ternary mixtures is that negative properties of a one SCM can be offset by positive properties of another

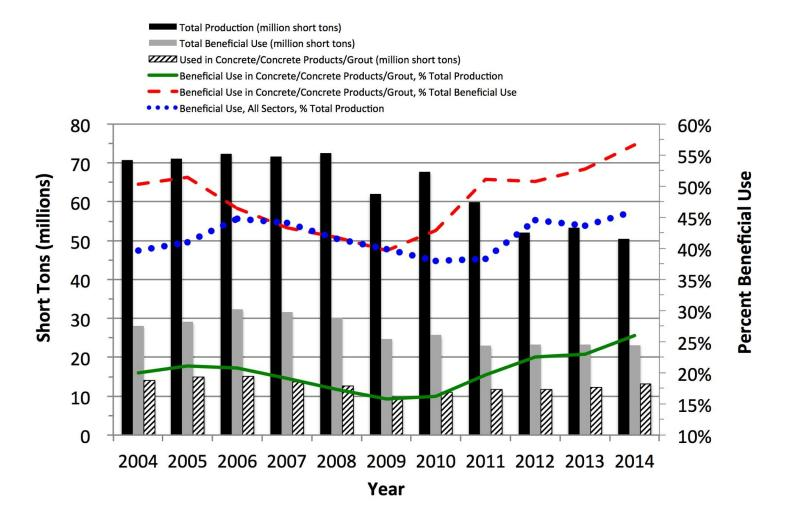
Trends in Power Production

net electricity generation billion kilowatthours



Data Source: EIA. 2016. *Annual Energy Outlook 2016 With Projections to 2040.* U.S. Energy Information Administration, Washington, DC.

Coal Fly Ash Use



Recovered Ash

- With diminishing production, ash marketers are turning to land fills & ash ponds to recover fly ash
 - Most recovered sources are Class F ash
 - Limited research to date on performance of recovered ash
- All recovered sources will require processing
 - Drying
 - ➤ Sizing
 - > Blending
 - ➤ Could lead to more uniformity or less, depending upon source and degree of processing

Recovered Ash

Concerns

- ➤ Uniformity ash in ponds will stratify based on density and strata in land fills/ponds will represent different coal sources and burning conditions
- ➤ Weathering Does storage alter the chemical or physical nature of the ash?
- ➤ Adulteration many land fills/ponds hold bottom ash, scrubber residue, and other wastes in addition to ash
- ➤ Infiltration clays and other materials may infiltrate and co-deposit
- ➤ Testing do current specifications provide tests & limits that will adequately screen recovered ash?

Recovered Ash

- Concerns (continued)
 - Current federal and state regulations create pressure to close disposal ponds quickly, leaving insufficient time to recover and use the ash
 - ➤ Power producers have little to no incentive to use ash beneficially under current regulations.

Benefits

- Well over a billion tons of ash in disposal
- Proper processing could provide a more uniform product
- Significant reserves could help limit cost increases although processing will add costs

Trends in Specifications

- Overall inconsistent performance & recovered ash use have caused ASTM & AASHTO to re-evaluate specifications
- Items under consideration
 - Revise classification
 - ➤ Use CaO instead of SUM
 - ➤ CaO more predictive of key properties
 - ➤ Move to ASTM C1567 for assessing ASR mitigation
 - Consider modifications to SAI
 - > Use constant volume rather than mass replacement of ash
 - Particle size need better test
 - Adsorption potential
 - ➤ Use adsorption based tests rather than LOI

- SCMs are essential to concrete durability
- Key materials
 - ➤ Fly Ash
 - > Slag cement
 - > Silica fume
- Emerging Materials
 - > Natural pozzolans
 - > Alternative SCMs

- All SCMs are expected to favorably affect the following but each does so in varying degrees
 - > Strength
 - > Permeability
 - Heat of hydration
 - > ASR and Sulfate attack mitigation
- SCMs may or may not favorably affect the following
 - Early strength
 - Rate of strength gain
 - > Cost

• Each material has general strengths and weaknesses

Material	Strength	Weakness
Fly Ash	Most experience with Low cost (currently) Largest reserves Best availability (though variable)	Inconsistency Diminishing supplies
Slag Cement	Consistent performance	Geographically limited supply Requires more attention to curing
Silica Fume	Highly pozzolanic	Cost
Natural Pozzolan	Consistent performance for a source Cost competitive with fly ash	Limited experience with use Geographically limited supply Range of performance

- Availability and use of SCMs is changing
- Trends will be towards more ternary mixtures where blends of SCMs will be used
- Traditional material supplies will be challenged
- New materials will enter the market place
- Testing of all materials and verification of performance in concrete will become more important moving forward

